

Available online at http://scik.org Commun. Math. Biol. Neurosci. 2021, 2021:40 https://doi.org/10.28919/cmbn/5677 ISSN: 2052-2541

AN OPTIMAL CHEMOPROPHYLAXIS AND TREATMENT CONTROL FOR A SPATIOTEMPORAL TUBERCULOSIS MODEL

AMINE EL BHIH^{1,*}, ADIL EL ALAMI LAAROUSSI², RACHID GHAZZALI¹, MOSTAFA RACHIK¹

¹Laboratory of Analysis Modeling and Simulation, Department of Mathematics and Computer Science, Faculty of Sciences Ben M'Sik, Hassan II University, Mohammedia, Sidi Othman, BP 7955, Casablanca, Morocco
²Laboratory of Applied Sciences and Didactics, Higher Normal School Tetuan, Abdelmalek Essaadi University, Tetouan, Morocco

Copyright © 2021 the author(s). This is an open access article distributed under the Creative Commons Attribution License, which permits unrestricted use, distribution, and reproduction in any medium, provided the original work is properly cited.

Abstract. In this work, we propose a Susceptible-Exposed-Infected-Recovered (*SEIR*) spatiotemporal model that characterizes the dynamics of tuberculosis disease by taking into consideration the spatial heterogeneity; in order to provide a realistic description of this disease. Based on an existing model, we add the Laplacian term in each class to describe the spatial mobility of its individuals, which led us to a *SEIR* reaction-diffusion system. Then, controls with treatment and chemoprophylaxis are incorporated to reduce the latently infected (exposed) and actively infected individual populations to fight against the spread of the disease. Theoretically the existence, positivity and boundness of state systems have been proved, also the existence of controls has been shown, and a characterization of the controls in terms of the state functions and the adjoint functions has been provided. To illustrate the effectiveness of our theoretical results, we give numerical simulations for several scenarios. Our results indicate that the control effect is effective if both control strategies controls on treatment and chemoprophylaxis strategies are used simultaneously.

Keywords: *SEIR* reaction-diffusion system; tuberculosis model; distributed optimal control; numerical method. **2010 AMS Subject Classification:** 93A30.

^{*}Corresponding author

E-mail address: elbhihamine@email.email

Received March 11, 2021

1. INTRODUCTION

2

Tuberculosis (abbreviated TB) is a common infectious disease caused by Mycobacterium tuberculosis bacteria (Mtb). It mainly attacks the lungs (for pulmonary tuberculosis). Moreover, tuberculosis could affect the central nervous system, the circulatory system, the urinary-genital system, the bones, the joints, and even the skin. Tuberculosis could be spread through coughing, sneezing, kissing, through spitting of people who have pulmonary tuberculosis, as well as the use of non-sterilized utensils (plates, water glasses) of an infected person. In rare cases, a pregnant woman with active tuberculosis can infect the fetus ([22]). On the one hand, this disease can only be spread through people who are infected with the active tuberculosis virus; on the other hand, the ones with an inactive tuberculosis virus cannot infect others. The spread of the virus from an infected person to another depending on the number of droplets contaminated and expelled by the patient, the aeration of the environment, the exposure time to the contaminating virus and the virulence of the Mycobacterium tuberculosis (Mtb) strain. Stopping the spreading of this disease could be done by isolating (putting in quarantine) the infected patients and by the effective commencement of the anti-tuberculosis treatment ([4, 11, 29, 22]). Lately, about 95% of 8 million new (TB) cases each year are recorded in the developing countries, in which 80 of the cases are recorded on people aged 19 to 59 years old ([22]).

As a matter of fact, mathematical models, especially compartmental models, have played an essential role in fighting against infectious diseases since their birth by Kermack 1927. Several infectious diseases have been modeled using compartmental mathematical models, particularly tuberculosis ([5, 14, 15, 30, 6, 13, 8]), these works have modeled the dynamics of this disease in several regions of the world. In the work ([1]) authors give a SEIR model based on some previous works, in their model they consider the aspects of exogenous reinfection, disease relapse as well as primary active (TB) cases and natural recovery, and they incorporate chemoprophylaxis. The results already mentioned neglected the spatial effect on the spread of the disease, statistics in the world ([16, 27]) and particularly in Morocco ([25]) have shown that there are high-risk and low-risk regions, from this remark and based on previous works ([32, 9, 17, 18, 26]), where authors have introduced models that take into consideration the spatial effect on the spread of

diseases using partial differential equations, we added to the model of ([3]) terms of spatial diffusion in each equation in order to express the mobility of individuals in high-risk region.

Several types of interventions exist, vaccines and treatments, one treatment given to latent people (chemoprophylaxis) and another concerns infectious individuals. In this work, we consider (spatiotemporal) optimal control strategy associated with chemoprophylaxis and treatment of latently and actively infected individuals with (TB). Also, many researches have focused on this topic and other related topics [33, 34]. The theory of optimal control is a branch of mathematics used to act and control the dynamical systems, in the literature several works applied this theory to fight against tuberculosis using ODE models ([5, 12, 14, 19, 20, 15, 8]). In this work, we will extend this method to a PDE's model using the variational approach. Optimal control techniques are used to characterize a pair of optimal controls in terms of state and adjoint functions. The optimality system is solved numerically based on a discrete iterative scheme that converges following an appropriate test related to the forward-backward sweep method (FBSM) ([21]). Numerical simulations show that the control effect is effective if chemoprophylaxis and treatment strategies are used simultaneously.

The structure of the present paper is as follows : Section 2 is devoted to the basic mathematical model and the associated optimal control problem. In Section 3, we prove the existence of a strong global solution for our system. In Section 4, we prove the existence of an optimal solution. Necessary optimality conditions are established in Section 5. As an application, the numerical results associated with our control problem are given in section 6. Finally, we conclude the paper in Section 7.

2. The Basic Mathematical Model

2.1. The model without controls. We shall consider the model of tuberculosis (TB) proposed by C.P. Bhunu et al. ([3]), in this model the human population is divided into four compartments : susceptible individuals S_T , those exposed to (TB) E_T (latently infected), those infected and displaying symptoms of (TB) I_T , and those who have recovered from sickness, R_T . It is assumed that susceptible humans are recruited into the population at per capita rate Λ . The total variable population size at time t is given by, $N(t) = S_T(t) + E_T(t) + I_T(t) + R_T(t)$. Susceptible individuals acquire (TB) infection following contact with an active infectious individual at

a rate $\lambda = \frac{\beta c I_T}{N}$, β is the probability that one susceptible individual becomes infected by an infectious individual, and *c* is the per capita contact rate. Susceptible individuals infected are moved to latently infected class at a rate $f\lambda$, where *f* is the probability that an infected enters the latent stage. The latently infected individuals move to active (TB) at rates *k* for endogenous reactivation and $\delta_1 \lambda$ for exogenous re-infection respectively. Susceptible individuals infected with (Mtb) progress to the infective class at a rate of $(1 - f)\lambda$ and represent the main active cases (TB). When an individual is in the active stage of the disease, he may recover normally at rate *p* and then moves in the recovered class R_T (although they may contain certain live bacilli). Individuals in R_T are not fully immunized against (Mtb) infection and become infected at a rate $\delta_2 \lambda$ and progress to E_T , as primary infection provides certain immunity. Certain individuals from R_T become infected again at a rate of *q*. μ is the normal mortality rate in every class supposed to be identical, there is a death because of disease, therefore individuals infected have died at a rate *d*. Rates of treatment for individuals with latent infections and for the infectious are supposed to be r_1 and r_2 , respectively. The basic model of (TB) takes the following form:

$$(2.1) \begin{cases} \frac{\partial S_T}{\partial t} = \Lambda - \lambda S_T - \mu S_T, \\ \frac{\partial E}{\partial t} = f\lambda S_T - \delta_1 \lambda E_T - (\mu + k + r_1) E_T + \delta_2 \lambda R_T, \\ \frac{\partial I_T}{\partial t} = (1 - f)\lambda S_T + \delta_1 \lambda E_T + k E_T - (\mu + d + p + r_2) I_T + q R_T, \quad t \in [0, T], \\ \frac{\partial R_T}{\partial t} = r_1 E_T + (p + r_2) I_T - (\mu + q) R_T - \delta_2 \lambda R_T. \end{cases}$$

As mentioned above in the introduction, statistics showed that in several regions in the world, the spatial factor plays a major role in the transmission and the propagation of the disease, this lead us to think to introduce in our model (2.1) terms that express the spatial effect. Based on several previous works who have adopted this approach in several similar cases ([32, 9, 17, 18, 26]) using PDE's, we choose to integrate the ordinary spatial diffusion term in each compartments S_T , E_T , I_T , R_T , in order to describe the mobility of the population. Let Ω be a fixed and bounded domain in R^2 with smooth boundary $\partial \Omega$ and η is the outward unit normal vector on the boundary. The time belongs to a finite interval [0, T], while *x* varies in a bounded domain Ω , the system (2.1) becomes:

$$\begin{cases} \frac{\partial S_T}{\partial t} - \alpha_1 \Delta S_T = \Lambda - \lambda S_T - \mu S_T, \\ \frac{\partial E_T}{\partial t} - \alpha_2 \Delta E_T = f \lambda S_T - \delta_1 \lambda E_T - (\mu + k + r_1) E_T + \delta_2 \lambda R_T, \\ \frac{\partial I_T}{\partial t} - \alpha_3 \Delta I_T = (1 - f) \lambda S_T + \delta_1 \lambda E_T + k E_T - (\mu + d + p + r_2) I_T + q R_T, \quad (t, x) \in Q = [0, T] \times \Omega, \\ \frac{\partial R_T}{\partial t} - \alpha_4 \Delta R_T = r_1 E_T + (p + r_2) I_T - (\mu + q) R_T - \delta_2 \lambda R_T. \end{cases}$$

The positive constants α_1 , α_2 , α_3 , and α_4 denote the corresponding diffusion for the susceptible population, exposed population, infected population and recovered population, respectively. Initial conditions and no-flux boundary conditions are given by

(2.3)
$$\frac{\partial S_T}{\partial \eta} = \frac{\partial E_T}{\partial \eta} = \frac{\partial I_T}{\partial \eta} = \frac{\partial R_T}{\partial \eta} = 0, \quad (t, x) \in \Sigma = [0, T] \times \partial \Omega$$

(2.4)
$$S_T(0,x) = S_T^0, E_T(0,x) = E_T^0, I_T(0,x) = I_T^0, \text{ and } R_T(0,x) = R_T^0(t,x) , x \in \Omega$$

With the aim of demonstrating the impact of spatial factor, and mobility contribution to tuberculosis transmission, we present a simulation of our model over a 5-year period ([15, 10, 28]), for further information on the values of the parameters and numerical approach see paragraph 6 named (Numerical results). Figures 1, 2, 3, and 4 present the numerical results for the numbers of susceptible, exposed, infected, and recovered people, respectively. We consider two situations, in the first one the disease starts from the corner (1), and second one, the disease starts from the middle (2). As can be seen, in both situations, individuals who are susceptible will be exposed and after a period of incubation get infected, therefore spread the disease to reach the whole population, however, the only difference between these two cases (1) and (2) is that the disease spreads rapidly in the second case, which indicates the danger of the disease when it AMINE EL BHIH, ADIL EL ALAMI LAAROUSSI, RACHID GHAZZALI, MOSTAFA RACHIK

starts in the middle, which illustrates the significance of applying a spatial approach. Regarding the class of recovered, there is a small number of recovered persons (approximately 5 individuals).

The observations obtained in these simulations lead us to propose an adapted control strategy taking these observations into account. The strategy proposed here is to introduce two controls, the first being chemoprophylaxis to minimize the individual exposed (latently infected) and the second being incorporated treatment to minimize the individual actively infected.

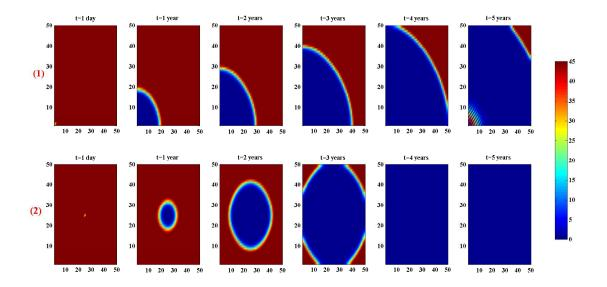


FIGURE 1. Susceptible behavior within Ω without control (Constant chemoprophylaxis and treatment). (1) Disease starts from the corner, (2) Disease starts from the middle.

2.2. The model with controls. As mentioned in the last paragraph, the number of latently infectious and infected people increases considerably, motivated by the work of ([1]), a strategy of control is being introduced that involves two types of treatments, with the first $\zeta_1(t,x)$ representing the r_1 chemoprophylaxis effort of individuals who are latently infected, in order to minimize the number of individuals who are infected. Whereas the control $\zeta_2(t,x)$ represents the treatment effort r_2 of individuals actively infected, to augment more recovered individuals. Under these new hypotheses, we will obtain $r_1\zeta_1$ individuals who will move from the class E_T

6

AN OPTIMAL CHEMOPROPHYLAXIS AND TREATMENT CONTROL

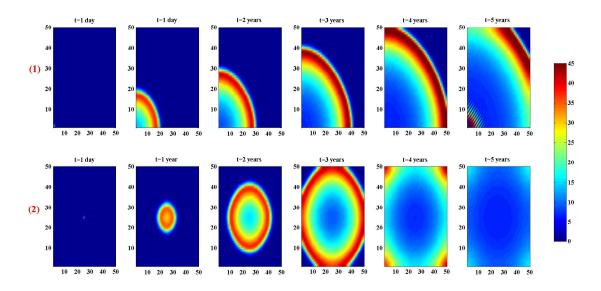


FIGURE 2. Exposed behavior within Ω without control (Constant chemoprophylaxis and treatment). (1) Disease starts from the corner, (2) Disease starts from the middle.

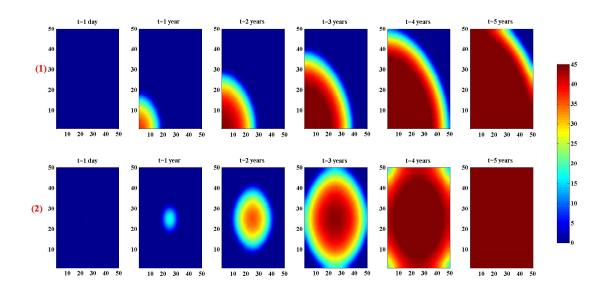


FIGURE 3. Infected behavior within Ω without control (Constant chemoprophylaxis and treatment). (1) Disease starts from the corner, (2) Disease starts from the middle.

(latently infected) to the recovered class R_T , and $r_2\zeta_2$ will move to the class R_T from the class of infected I_T . Using the newly added changes, then our system with controls becomes as follows.

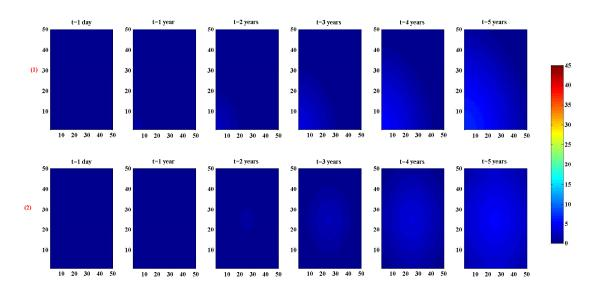


FIGURE 4. Recovered behavior within Ω without control (Constant chemoprophylaxis and treatment). (1) Disease starts from the corner, (2) Disease starts from the middle.

$$\begin{cases} \frac{\partial S_T}{\partial t} - \alpha_1 \Delta S_T = \Lambda - \lambda S_T - \mu S_T, \\ \frac{\partial E_T}{\partial t} - \alpha_2 \Delta E_T = f \lambda S_T - \delta_1 \lambda E_T - (\mu + k + r_1 \zeta_1(t, x)) E_T + \delta_2 \lambda R_T, \\ \frac{\partial I_T}{\partial t} - \alpha_3 \Delta I_T = (1 - f) \lambda S_T + \delta_1 \lambda E_T + k E_T - (\mu + d + p + r_2 \zeta_2(t, x)) I_T + q R_T, \quad (t, x) \in Q, \\ \frac{\partial R_T}{\partial t} - \alpha_4 \Delta R_T = r_1 \zeta_1(t, x) E_T + (p + r_2 \zeta_2(t, x)) I_T - (\mu + q) R_T - \delta_2 \lambda R_T. \end{cases}$$

Initial conditions and no-flux boundary conditions are given by

(2.6)
$$\frac{\partial S_T}{\partial \eta} = \frac{\partial E_T}{\partial \eta} = \frac{\partial I_T}{\partial \eta} = \frac{\partial R_T}{\partial \eta} = 0 \quad (t, x) \in \Sigma$$

(2.7)
$$S_T(0,x) = S_T^0, \ E_T(0,x) = E_T^0, \ I_T(0,x) = I_T^0, \ \text{and} \ R_T(0,x) = R_T^0, \ x \in \Omega$$

The boundary conditions imply that the population does not diffuse across the boundary and we define our objective functional as

(2.8)
$$J((S_T, E_T, I_T, R_T), (\zeta_1, \zeta_2)) = \int_0^T \int_\Omega \rho_1 E_T(t, x) + \rho_2 I_T(t, x) \, dx \, dt + \frac{\eta_1}{2} \|\zeta_1\|_{L^2(Q)}^2 + \frac{\eta_2}{2} \|\zeta_2\|_{L^2(Q)}^2$$

Subject to the state system given by (2.5-2.7). The objective of our work is to minimize the infected population and the cost of implementing the control by using possible minimal control variables ζ_i for i = 1, 2. In the objective functional the quantity ρ_1 and ρ_2 represents the weight constant of the latently infected population and actively infected population, respectively. η_1 and η_2 are weight constants for mechanisms on chemoprophylaxis control and treatment control, respectively. The terms $\frac{\eta_1}{2} \|\zeta_1\|_{L^2(Q)}^2$ and $\frac{\eta_2}{2} \|\zeta_2\|_{L^2(Q)}^2$ describe, the costs associated to the mechanisms on chemoprophylaxis control and treatment control, respectively. The square of the controls variables reflects the severity of the side effects of the mechanisms on chemoprophylaxis and treatment. Our objective is to find control functions such that

$$J((S_T^*, E_T^*, I_T^*, R_T^*); (\zeta_1^*, \zeta_2^*)) = \min\{J((S_T, E_T, I_T, R_T), (\zeta_1, \zeta_2)), (\zeta_1, \zeta_2) \in U_{ad}\}$$

Subject to system (2.5-2.7), where the control set is defined as

(2.9)
$$U_{ad} = \left\{ \left(\zeta_1, \zeta_2\right) \in \left(L^{\infty}(Q)\right)^2 / 0 \le \zeta_1 \le \zeta_1^{max} \le 1 \text{ and } 0 \le \zeta_2 \le \zeta_2^{max} \le 1 a.e.(t, x) \in Q \right\}$$

For biological reasons, the following are assumed to hold:

 $S_T(0,x) = S_T^0 > 0, \ E_T(0,x) = E_T^0 \ge 0, \ I_T(0,x) = I_T^0 \ge 0, \ \text{and} \ R_T(0,x) = R_T^0 \ge 0.$

We put $H(\Omega) = (L^2(\Omega))^4$, we denote by $W^{1,2}([0,T]; H(\Omega))$ the space of all absolutely continuous functions

 $y:[0,T] \to H(\Omega)$ having the property that $\frac{\partial y}{\partial t} \in L^2(0,T;H(\Omega))$, and $\mathscr{L}(T,\Omega) = L^2(0,T;H^2(\Omega)) \cap L^{\infty}(0,T;H^1(\Omega))$.

3. EXISTENCE OF SOLUTION

As the model (2.5-2.7) describes the population for biological reasons, the population S_T , E_T , I_T , and R_T should remain non-negative and bounded. We study in this section the existence of a global strong solution, positivity, and boundedness of solutions of problem for (2.5-2.7). Let $y = (y_1, y_2, y_3, y_4) = (S_T, E_T, I_T, R_T)$ the solution of the system (2.5-2.7) with $y^0 = (y_1^0, y_2^0, y_3^0, y_4^0) = (S_T^0, E_T^0, I_T^0, R_T^0)$. A denotes the linear operator defined as follows

)

(3.1)

$$A: D(A) \subset H(\Omega) \longrightarrow H(\Omega)$$

$$Ay = (\alpha_1 \Delta y_1, \alpha_2 \Delta y_2, \alpha_3 \Delta y_3, \alpha_4 \Delta y_4) \in D(A), \forall y = (y_1, y_2, y_3, y_4) \in D(A)$$

With the domain of *A* is defined by

(3.2)
$$D(A) = \left\{ y \in \left(H^2(\Omega) \right)^4, \frac{\partial y_1}{\partial \eta} = \frac{\partial y_2}{\partial \eta} = \frac{\partial y_3}{\partial \eta} = \frac{\partial y_4}{\partial \eta} = 0, \ a.ex \in \partial \Omega \right\}$$

Theorem 3.1. Let Ω be a bounded domain from TR^2 , with the boundary smooth enough, $y_i^0 \ge 0$ on Ω (for i = 1, 2, 3, 4), the problem (2.5-2.7) has a unique (global) strong solution $y \in W^{1,2}([0,T]: H(\Omega))$ such that $y_i \in \mathscr{L}(T, \Omega) \cap L^{\infty}(Q)$ for i = 1, 2, 3, 4. In addition y_1, y_2, y_3 and y_4 are non-negative. Furthermore there exists C > 0 (independent of (ζ_1, ζ_2)) for all $t \in [0,T]$

(3.3)
$$\left\|\frac{\partial y_i}{\partial t}\right\|_{L^2(Q)} + \|y_i\|_{L^2(0,T;H^2(\Omega))} + \|y_i\|_{H^1(\Omega)} + \|y_i\|_{L^\infty(Q)} \le C, \text{ for } i = 1, 2, 3, 4$$

Proof. To prove the existence of a (global) strong solution for system (2.5-2.7), now we write system (2.5-2.7) as shown in (((7.1)) see Appendix). Let

$$(3.4) \begin{cases} h_{1}(y(t)) = \Lambda - \frac{\beta c y_{3} y_{1}}{N} - \mu y_{1} \\ h_{2}(y(t)) = f \frac{\beta c y_{3} y_{1}}{N} - \delta_{1} \frac{\beta c y_{3} y_{2}}{N} - (\mu + k + r_{1} \zeta_{1}(t, x)) y_{2} + \delta_{2} \frac{\beta c y_{3} y_{4}}{N}, \quad t \in [0, T] \\ h_{3}(y(t)) = (1 - f) \frac{\beta c y_{3} y_{1}}{N} + \delta_{1} \frac{\beta c y_{3} y_{2}}{N} + k y_{2} - (\mu + d + p + r_{2} \zeta_{2}(t, x)) y_{3} + q y_{4} \\ h_{4}(y(t)) = r_{1} \zeta_{1}(t, x) y_{2} + (p + r_{2} \zeta_{2}(t, x)) y_{3} - (\mu + q) y_{4} - \delta_{2} \frac{\beta c y_{3} y_{4}}{N} \end{cases}$$

The system (3.4) represent the nonlinear term of (2.5) and we consider the function

 $h(y(t)) = (h_1(y(t)), h_2(y(t)), h_3(y(t)), h_4(y(t))),$ then we can rewrite the system (2.5-2.7) in $H(\Omega)$ as follows

(3.5)
$$\begin{cases} \frac{\partial y}{\partial t} = Ay + h(y(t)), & t \in [0,T] \\ y(0) = y^0 \end{cases}$$

Notice that the function h(t,y) defined in (3.5) are not Lipschitz continuous with respect to y, uniformly for $t \in [0,T]$. Therefore, we cannot apply Theorem (7.1) (see appendix) for our problem directly.

Step 1: This step studies the local existence of positive solutions to system (2.5)-(2.7) in view of Theorem (7.1) (see appendix). We use a truncation procedure for *h*. For a fixed positive integer k > 0, let us define the function sets $D_1 = \{z/z > k\}$, $D_2 = \{z/|z| < k\}$, $D_3 = \{z/z < -k\}$ and consider the following auxiliary problem:

$$\left\{ \begin{array}{ll} \displaystyle \frac{\partial y^k}{\partial t} = A y^k + h^k \left(t, y^k \left(x, t \right) \right), & \text{ in } Q, \\ \\ \displaystyle y^k \left(x, 0 \right) = y^0, & \text{ in } \Omega, \end{array} \right.$$

where $h^{k}(t, y^{k}) = (h_{1}^{k}(t, y^{k}), h_{2}^{k}(t, y^{k}), h_{3}^{k}(t, y^{k}), h_{4}^{k}(t, y^{k}))$. Here, for each index *i*, $h_{i}^{k}(t, y^{k})$ are defined as follows

$$h_i^k(t, y^k) = h_i(t, [y_1]_{Ds_1}, [y_2]_{Ds_2}, [y_3]_{Ds_3})$$

where $[y_i]_{Ds_i}$ means that $y_i \in Ds_i$, and

$$[y_i]_{Ds_i} = \begin{cases} k & if \ s_i = 1, \\ y_i & if \ s_i = 2, \\ -k & if \ s_i = 3. \end{cases}$$

As the operator A defined in (3.1-3.2) is dissipating, self-adjoint and generates a C_0 -semigroup of contractions on $H(\Omega)([31])$, it is clear that function $h^k(t, y^k)$ becomes Lipschitz continuous in y^k uniformly with respect to $t \in [0,T]$. Therefore, theorem (7.1) (see appendix) assures problem (2.5-2.7) admits a unique strong solution $y^k \in W^{1,2}([0,T], H(\Omega))$ with

(3.6)
$$y_1^k, y_2^k, y_3^k, y_4^k \in L^2(0,T; H^2(\Omega))$$

In order to show that $y_i^k \in L^{\infty}(Q)$ for i = 1, 2, 3, 4, we denote $M_k = \max\left\{ \|h_1^k\|_{L^{\infty}(Q)}, \|y_1^0\|_{L^{\infty}(\Omega)} \right\}$ and $\{S(t), t \ge 0\}$ is the C_0 -semi-group generated by the operator $B: D(B) \subset L^2(\Omega) \longrightarrow L^2(\Omega)$, where $By_1^k = \alpha_1 \Delta y_1^k$ and $D(B) = \left\{ y_1^k \in H^2(\Omega), \frac{\partial y_1^k}{\partial \eta} = 0, a.e \partial \Omega \right\}$. It is clear that the function $U_1^k(t, x) = y_1^k - M_k t - \|y_1^0\|_{L^{\infty}(\Omega)}$ satisfies the system

(3.7)
$$\begin{cases} \frac{\partial U_1^k}{\partial t}(t,x) = \alpha_1 \triangle U_1^k + h_1^k(t,y^k(t)) - M_k, & t \in [0,T] \\ U_1^k(0,x) = y_1^0 - \|y_1^0\|_{L^{\infty}(\Omega)} \end{cases}$$

Note that this system has a solution given by

$$U_{1}^{k}(t) = S(t) (y_{1}^{0} - \left\| y_{1}^{0} \right\|_{L^{\infty}(\Omega)}) + \int_{0}^{t} S(t-s) (h_{1}^{k} \left(s, y^{k}(s) \right) - M_{k}) ds$$

As $y_1^0 - \|y_1^0\|_{L^{\infty}(\Omega)} \le 0$ and $h_1^k(t, y(t)) - K \le 0$, we have $U_1^k(t, x) \le 0$, $\forall (t, x) \in Q$. Similarly the function $U_2^k(t, x) = y_1^k + M_k t + \|y_1^0\|_{L^{\infty}(\Omega)}$ satisfies $U_2^k(t, x) \ge 0$, $\forall (t, x) \in Q$. Then

$$\left|y_{1}^{k}(t,x)\right| \leq M_{k}t + \left\|y_{1}^{0}\right\|_{L^{\infty}(\Omega)}, \forall (t,x) \in Q$$

and analogously, we have

(3.8)
$$|y_i^k(t,x)| \le M_k t + ||y_i^0||_{L^{\infty}(\Omega)} \forall (t,x) \in Q \text{ for } i = 1,2,3,4$$

Thus we have proved that

(3.9)
$$y_i^k \in L^{\infty}(Q) \,\forall (t,x) \in Q \text{ for } i = 1,2,3,4.$$

By the first equation of (2.5), we obtain

$$\int_{0}^{t} \int_{\Omega} \left| \frac{\partial y_{1}^{k}}{\partial s} \right|^{2} ds dx + \alpha_{1}^{2} \int_{0}^{t} \int_{\Omega} \left| \bigtriangleup y_{1}^{k} \right|^{2} ds dx - 2\alpha_{1} \int_{0}^{t} \int_{\Omega} \frac{\partial y_{1}^{k}}{\partial s} \bigtriangleup y_{1}^{k} ds dx$$
$$= \int_{0}^{t} \int_{\Omega} \left(\Lambda - \frac{\beta c y_{3}^{k} y_{1}^{k}}{N} - \mu y_{1}^{k} \right)^{2} ds dx$$

Using the regularity of y_1^k and the Green's formula, we can write

$$2\int_{0}^{t}\int_{\Omega}\frac{\partial y_{1}^{k}}{\partial s} \triangle y_{1}^{k}dxds = -\int_{\Omega}\left|\nabla y_{1}^{k}\right|^{2}dx + \int_{\Omega}\left|\nabla y_{1}^{0}\right|^{2}dx$$

Then

$$\int_0^t \int_\Omega \left| \frac{\partial y_1^k}{\partial s} \right|^2 ds dx + \alpha_1^2 \int_0^t \int_\Omega \left| \triangle y_1^k \right|^2 ds dx + \alpha_1 \int_\Omega \left| \nabla y_1^k \right|^2 dx - \alpha_1 \int_\Omega \left| \nabla y_1^0 \right|^2 dx$$
$$= \int_0^t \int_\Omega \left(\Lambda - \frac{\beta c y_3^k y_1^k}{N} - \mu y_1^k \right)^2 ds dx$$

Since $||y_i^k||_{L^{\infty}(Q)}$ for i = 1, 2, 3, 4 are bounded independently of (ζ_1, ζ_2) and $y_1^0 \in H^2(\Omega)$, we deduce that

(3.10)
$$y_1^k \in L^{\infty}\left(0, T; H^1\left(\Omega\right)\right)$$

We make use of (3.6), (3.9), and (3.10), in order to get

$$y_1^k \in \mathscr{L}(T, \Omega) \cap L^{\infty}(Q)$$

and concluding that the inequality in (3.3) holds for i = 1, similarly for y_2^k , y_3^k and y_4^k .

In ordre to show the positiveness of y_i^k for i = 1, 2, 3, 4, we write the system (2.5) in the form

$$(3.11) \begin{cases} \frac{\partial y_{1}^{k}}{\partial t} = \alpha_{1} \bigtriangleup y_{1}^{k} + F_{1} \left(y_{1}^{k}, y_{2}^{k}, y_{3}^{k}, y_{4}^{k} \right) \\ \frac{\partial y_{2}^{k}}{\partial t} = \alpha_{2} \bigtriangleup y_{2}^{k} + F_{2} \left(y_{1}^{k}, y_{2}^{k}, y_{3}^{k}, y_{4}^{k} \right) , \quad (t, x) \in Q \\ \frac{\partial y_{3}^{k}}{\partial t} = \alpha_{3} \bigtriangleup y_{3}^{k} + F_{3} \left(y_{1}^{k}, y_{2}^{k}, y_{3}^{k}, y_{4}^{k} \right) \\ \frac{\partial y_{4}^{k}}{\partial t} = \alpha_{4} \bigtriangleup y_{4}^{k} + F_{4} \left(y_{1}^{k}, y_{2}^{k}, y_{3}^{k}, y_{4}^{k} \right) \end{cases}$$

It is obvious to see that the functions $F_1(y_1^k, y_2^k, y_3^k, y_4^k)$, $F_2(y_1^k, y_2^k, y_3^k, y_4^k)$, $F_3(y_1^k, y_2^k, y_3^k, y_4^k)$, and $F_4(y_1^k, y_2^k, y_3^k, y_4^k)$ are continuously differentiable satisfying $F_1(0, y_2^k, y_3^k, y_4^k) = \Lambda \ge 0$, $F_2(y_1^k, 0, y_3^k, y_4^k) = \frac{\beta c y_3^k}{N} (f y_1^k + \delta_2 y_4^k) \ge 0$, $F_3(y_1^k, y_2^k, 0, y_4^k) = k y_2^k + q y_4^k \ge 0$, and $F_4(y_1^k, y_2^k, y_3^k, 0) = \zeta_1(t, x) r_1 y_2 + (p + \zeta_2(t, x) r_2) y_3^k \ge 0$,

for all $y_1^k, y_2^k, y_3^k, y_4^k \ge 0$. Since initial values of system (2.5) are non-negative, we deduce that $y_1^k(t,x) \ge 0, y_2^k(t,x) \ge 0, y_3^k(t,x) \ge 0$, and $y_1^k(t,x) \ge 0, \forall (t,x) \in Q$ (see ([24])).

Now we particularize k > 0 large enough such that

14

(3.12)
$$M_k\theta + \left\|y_i^0\right\|_{L^{\infty}(\Omega)} \le k, i = 1, 2, 3, \text{ for some } \theta \in [0, T]$$

For example, we can take $k > 2max \left\{ \left\| y_i^0 \right\|_{L^{\infty}(\Omega)}, i = 1, 2, 3, 4 \right\}$. Let $\theta \in (0, T)$ be maximal with property (3.12). By (3.8)-(3.12), it is clear that $\left| y_i^k(t, x) \right| < k$, for $(t, x) \in [0, \theta] \times \Omega$ and i = 1, 2, 3, 4. So, $h^k(t, y_1, y_2, y_3, y_4)$ coincides with $h(t, y_1, y_2, y_3, y_4)$ for $(t, x) \in [0, \theta] \times \Omega$, and consequently $y^k = \left(y_1^k, y_2^k, y_3^k, y_4^k \right)$ is a local solution for (2.5)-(2.7) defined on $[0, \theta] \times \Omega$.

Step 2. It remains to show that the above local positive solution of problem (2.5)-(2.7) is in fact a global one in $[0, \theta] \times \Omega$. Indeed, it is sufficient to show the uniformly boundedness of $y_i, i = 1, 2, 3, 4$, in $[0, \theta] \times \Omega$. To this end, we first introduce $P = y_1 + y_2 + y_3 + y_4$ then $\frac{\partial P}{\partial t} = \alpha_1 \triangle y_1 + \alpha_2 \triangle y_2 + \alpha_3 \triangle y_3 + \alpha_4 \triangle y_4 + \Lambda - \mu P$, we have $\frac{\partial P}{\partial t} - d \triangle P \le \Lambda - \mu P$ with $\alpha = 4max \{\alpha_1, \alpha_2, \alpha_3, \alpha_4\}$ and $0 < P(0, x) \le ||P(0, x)||_{L^{\infty}(\Omega)}$. This leads to the estimate $0 < P(t, x) \le \overline{P}(t), (t, x) \in [0, \theta] \times \Omega$, where $\overline{P}(t) = \left[\frac{\Lambda}{\alpha} + \left(\left\| \overline{P}(0, x) \right\|_{L^{\infty}(\Omega)} - \frac{\Lambda}{\alpha} \right) e^{-t\alpha} \right]$ is the solution of the problem

$$\begin{cases} \frac{\partial \overline{P}}{\partial t} = \Lambda - \mu \overline{P}, \\\\ \overline{P}(0) = \|P(0, x)\|_{L^{\infty}(\Omega)}. \end{cases}$$

Hence, we have $0 < \overline{P}(t) \le max \left\{ \|P(0,x)\|_{L^{\infty}(\Omega)}, \frac{\Lambda}{\alpha} \right\}$ for $t \in [0, \theta]$ and thus $0 < P(t,x) \le max \left\{ \|P(0,x)\|_{L^{\infty}(\Omega)}, \frac{\Lambda}{\alpha} \right\}.$

Therefore, $||P||_{L^{\infty}([0,\theta]\times\Omega)} \le m\zeta_1$ for some $m\zeta_1 > 0$ independent of k and of v. Next, we can deduce the boundedness of y_1 , y_2 , y_3 and y_4 on $[0,\theta] \times \Omega$. Consequently, y_i are defined on the whole set Q (and also positive and bounded). Thus (y_1, y_2, y_3, y_4) is a global positive strong solution of system (2.5)-(2.7) and it satisfies (3.3). This completes the proof.

4. THE EXISTENCE OF THE OPTIMAL SOLUTION

In this section, we will prove the existence of an optimal control for the problem (2.8) subject to reaction diffusion system (2.5-2.7) and $(\zeta_1, \zeta_2) \in U_{ad}$. The main result of this section is the following theorem.

Theorem 4.1. Under the hypotheses of theorem (3.1), the optimal control problem (2.5-2.7) admits an optimal solution $(y^*, (\zeta_1^*, \zeta_2^*))$.

Proof. From Theorem 3.1, we know that, ζ_1 , ζ_2 , y_1 , y_2 , y_3 , and y_4 are bounded uniformly in $L^{\infty}(Q)$, J is finite. Let $(\zeta_1^n, \zeta_2^n) \in U_{ad}$ be a minimizing sequence such that

$$lim_{n\to\infty}J(y^n,(\zeta_1^n,\zeta_2^n)) = inf_{(\zeta_1,\zeta_2)\in U_{ad}}J(y,(\zeta_1,\zeta_2))$$

where $(y_1^n, y_2^n, y_3^n, y_4^n)$ is the solution of system (2.5-2.7) corresponding to the control (ζ_1^n, ζ_2^n) for n = 1, 2, ... That is

$$\begin{cases} (4.1) \\ \begin{cases} \frac{\partial y_1^n}{\partial t} = \alpha_1 \Delta y_1^n + \Lambda - \frac{\beta c y_3^n y_1^n}{N^n} - \mu y_1^n \\ \frac{\partial y_2^n}{\partial t} = \alpha_2 \Delta y_2^n + f \frac{\beta c y_3^n y_1^n}{N^n} - \delta_1 \frac{\beta c y_3^n y_2^n}{N^n} - (\mu + k + r_1 \zeta_1^n (t, x)) y_2^n + \delta_2 \frac{\beta c y_3^n y_4^n}{N^n}, \quad (t, x) \in Q \\ \frac{\partial y_3^n}{\partial t} = \alpha_3 \Delta y_3^n + (1 - f) \frac{\beta c y_3^n y_1^n}{N^n} + \delta_1 \frac{\beta c y_3^n y_2^n}{N^n} + ky_2 - (\mu + d + p + r_2 \zeta_2^n (t, x)) y_2 + q y_4^n \\ \frac{\partial y_4^n}{\partial t} = \alpha_4 \Delta y_4^n + r_1 \zeta_1^n (t, x) y_2^n + (p + r_2 \zeta_2^n (t, x)) y_3^n - (\mu + q) y_4^n - \delta_2 \frac{\beta c y_3^n y_4^n}{N^n} \end{cases}$$

(4.2)
$$\frac{\partial y_1^n}{\partial \eta} = \frac{\partial y_2^n}{\partial \eta} = \frac{\partial y_3^n}{\partial \eta} = \frac{\partial y_4^n}{\partial \eta} = 0 \qquad (t,x) \in \Sigma(t,x) \in \Sigma$$

(4.3)
$$y_i^n(0,x) = y_i^0 \ for \ i = 1,2,3,4 \qquad x \in \Omega$$

By theorem (3.1) using the estimate (3.3) of the solution y_i^n , there exists a constant C > 0 such that for all $n \ge 1$, $t \in [0, T]$

(4.4)
$$\left\| \frac{\partial y_i^n}{\partial t} \right\|_{L^2(Q)} \le C, \, \|y_i^n\|_{L^2(0,T;H^2(\Omega))} \le C, \, \|y_i^n\|_{H^1(\Omega)} \le C, \, i = 1, 2, 3, 4$$

 $H^{1}(\Omega)$ is compactly embedded in $L^{2}(\Omega)$, so we deduce that $y_{1}^{n}(t)$ is compact in $L^{2}(\Omega)$. Let's Show that $\{y_{1}^{n}(t), n \geq 1\}$ is equicontinuous in $C([0,T]:L^{2}(\Omega))$. As $\frac{\partial y_{1}^{n}}{\partial t}$ is bounded in $L^{2}(Q)$, this implies that for all $s, t \in [0,T]$

(4.5)
$$\left| \int_{\Omega} (y_1^n)^2(t,x) \, dx - \int_{\Omega} (y_1^n)^2(s,x) \, dx \right| \le K \, |t-s|$$

The Ascoli-Arzela Theorem(See ([7])) implies that y_1^n is compact in $C([0,T]: L^2(\Omega))$. Hence, selecting further sequences, if necessary, we have $y_1^n \longrightarrow y_1^*$ in $L^2(\Omega)$, uniformly with respect to t.

Analogously, we have for $y_i^n \longrightarrow y_i^*$ in $L^2(\Omega)$ for i = 2, 3, 4 uniformly with respect to t.

From the boundedness of Δy_i^n in $L^2(Q)$, which implies it is weakly convergent in $L^2(Q)$ on a subsequence denoted again Δy_i^n then for all distribution φ

$$\int_{Q} \varphi \Delta y_{i}^{n} = \int_{Q} y_{i}^{n} \triangle \varphi \rightarrow \int_{Q} y_{i}^{*} \triangle \varphi = \int_{Q} \varphi \Delta y_{i}^{*}$$

Which implies that $\triangle y_i^n \rightarrow \triangle y_i^*$ weakly in $L^2(Q), i = 1, 2, 3, 4$. In addition, the estimates (4.4)

leads to

 $\frac{\partial y_i^n}{\partial t} \rightarrow \frac{\partial y_i^*}{\partial t} \text{ weakly in } L^2(Q), i = 1, 2, 3, 4$ $y_i^n \rightarrow y_i^* \text{ weakly in } L^2(0, T; H^2(\Omega)), i = 1, 2, 3, 4$ $y_i^n \rightarrow y_i^* \text{ weakly star in } L^\infty(0, T; H^1(\Omega)), i = 1, 2, 3, 4$

We now show that $y_i^n y_j^n \mapsto y_i^* y_j^*$ for i = 1, 2, 3, 4 and j = 1, 2, 3, 4 strongly in $L^2(Q)$, we write

$$y_{i}^{n}y_{j}^{n} - y_{i}^{*}y_{j}^{*} = (y_{i}^{n} - y_{i}^{*})y_{j}^{n} + y_{i}^{*}(y_{j}^{n} - y_{j}^{*})$$

and we make use of the convergences $y_i^n \longrightarrow y_i^*$ strongly in $L^2(Q)$, $i = 1, 3, 3, 4, y_j^n \longrightarrow y_j^*$ strongly in $L^2(Q)$, j = 1, 3, 3, 4 and of the boundedness of y_i^* , y_j^n in $L^{\infty}(Q)$, then $y_i^n y_j^n \mapsto y_i^* y_j^*$ strongly in $L^2(Q)$. We use $0 < N^n$ and $0 < N^*$, and of the boundedness of N^* , N^n in $L^{\infty}(Q)$, we deduce that $\frac{y_i^n y_j^n}{N^n} \mapsto \frac{y_i^* y_j^*}{N^*}$ for i = 1, 2, 3, 4 and j = 1, 2, 3, 4. Since ζ_1^n and ζ_2^n are bounded, we can assume that $\zeta_1^n \to \zeta_1^*$ and $\zeta_2^n \to \zeta_2^*$ weakly in $L^2(Q)$ on a subsequence denoted again ζ_1^n and ζ_2^n . Since U_{ad} is a closed and convex set in $L^2(Q)$, it is weakly closed, so $(\zeta_1^*, \zeta_2^*) \in U_{ad}$

We now show that

$$\zeta_i^n y_{i+1}^n \rightarrow \zeta_i^* y_{i+1}^*$$
 weakly in $L^2(Q)$ for $i = 1, 2$

Writing

$$\zeta_i^n y_{i+1}^n - \zeta_i^* y_{i+1}^* = \left(y_{i+1}^n - y_{i+1}^*\right) \zeta_i^n + \left(\zeta_i^n - \zeta_i^*\right) y_{i+1}^* \text{ for } i = 1, 2$$

and making use of the convergences $y_i^n \longrightarrow y_i^*$ strongly in $L^2(Q)$ for i = 1, 2, i = 1, 2 and $\zeta_i^n \longrightarrow \zeta_i^*$ weakly in $L^2(Q)$, for i = 1, 2, one obtains that $\zeta_i^n y_{i+1}^n \rightarrow \zeta_i^* y_{i+1}^*$ weakly in $L^2(Q)$ for i = 1, 2.

By taking $n \to \infty$ in (2.5-2.7), we obtain that y^* is a solution of (2.5-2.7) corresponding to $(\zeta_1^*, \zeta_2^*) \in U_{ad}$. Therefore

$$\begin{split} J(y^*, (\zeta_1^*, \zeta_2^*)) &= \rho_1 \int_0^T \int_\Omega y_1^*(t, x) \, dx dt + \rho_2 \int_0^T \int_\Omega y_2^*(t, x) \, dx dt + \frac{\eta_1}{2} \, \|\zeta_1^*\|_{L^2(Q)}^2 + \frac{\eta_2}{2} \, \|\zeta_2^*\|_{L^2(Q)}^2 \\ &\leq \lim_{n \to \infty} \inf\left(\rho_1 \int_0^T \int_\Omega y_1^n(t, x) \, dx dt + \rho_2 \int_0^T \int_\Omega y_2^n(t, x) \, dx dt + \frac{\eta_1}{2} \, \|\zeta_1^n\|_{L^2(Q)}^2 + \frac{\eta_2}{2} \, \|\zeta_2^n\|_{L^2(Q)}^2 \right) \\ &= \lim_{n \to \infty} \left(\rho_1 \int_0^T \int_\Omega y_1^n(t, x) \, dx dt + \rho_2 \int_0^T \int_\Omega y_2^n(t, x) \, dx dt + \frac{\eta_1}{2} \, \|\zeta_1^n\|_{L^2(Q)}^2 + \frac{\eta_2}{2} \, \|\zeta_2^n\|_{L^2(Q)}^2 \right) \\ &= \inf_{n \to \infty} \left(\rho_1 \int_0^T \int_\Omega y_1^n(t, x) \, dx dt + \rho_2 \int_0^T \int_\Omega y_2^n(t, x) \, dx dt + \frac{\eta_1}{2} \, \|\zeta_1^n\|_{L^2(Q)}^2 + \frac{\eta_2}{2} \, \|\zeta_2^n\|_{L^2(Q)}^2 \right) \end{split}$$

This shows that J attains its minimum at $(y^*, (\zeta_1^*, \zeta_2^*))$, we deduce that $(y^*, (\zeta_1^*, \zeta_2^*))$ verifies problem (2.5-2.7) and minimizes the objectif functional (2.8). The proof is complete.

5. NECESSARY OPTIMALITY CONDITIONS

Let $\zeta = \begin{pmatrix} \zeta_1 \\ \zeta_2 \end{pmatrix} \in U_{ad}$ and $\zeta^* = \begin{pmatrix} \zeta_1^* \\ \zeta_2^* \end{pmatrix} \in U_{ad}$, in this section, we show the optimality conditions to problem (2.5-2.7), and we find the characterization of optimal control. First, we need the Gateaux differentiability of the mapping $\zeta \to y(\zeta)$. For this reason, denoting by $y^{\varepsilon} = (y_1^{\varepsilon}, y_2^{\varepsilon}, y_3^{\varepsilon}, y_4^{\varepsilon}) = (y_1, y_2, y_3, y_4) (\zeta^{\varepsilon})$ and $y^* = (y_1^*, y_2^*, y_3^*, y_4^*) = (y_1, y_2, y_3, y_4) (\zeta^{\varepsilon})$ the solution of (2.5-2.7) corresponding to ζ^{ε} and ζ^* respectively, where (y^*, ζ^*) is an optimal pair such that $\zeta^{\varepsilon} = \zeta^* + \varepsilon \zeta \in U_{ad}$ (for $\varepsilon > 0$ small) and $\zeta \in (L^2(Q))^2$. We put $\theta = \frac{\beta c}{N}$,

$$H = \begin{pmatrix} -\theta y_3^* - \mu & 0 & -\theta y_1^* & 0 \\ f \theta y_3^* & -k - \mu - \delta_1 \theta y_3^* - r_1 \zeta_1^{\mathcal{E}} & \theta \left(\delta_2 y_4^* - \delta_1 y_2^* + f y_1^* \right) & \delta_2 \theta y_3^* \\ (1 - f) \theta y_3^* & \delta_1 \theta y_3^* + k & (1 - f) \theta y_1^* + \delta_1 \theta y_2^* - (\mu + d + p + r_2 \zeta_2^*) & q \\ 0 & r_1 \zeta_1^* & p + r_2 \zeta_2^* - \delta_2 \theta y_4^* & -\mu - p - \delta_2 \theta y_3^* \end{pmatrix},$$

and $G = \begin{pmatrix} 0 & 0 \\ -r_1 y_2^* & 0 \\ 0 & -r_2 y_3^* \\ r_1 y_2^* & r_2 y_3^* \end{pmatrix}$, we have the following theorem

Theorem 5.1. The mapping $y: U_{ad} \to W^{1,2}([0,T]; H(\Omega))$ with $y_i \in \mathcal{L}(T,\Omega)$ is Gateaux differentiable with respect to ζ^* . For all direction $\zeta \in (L^2(Q))^2$, $y'(\zeta^*) \zeta = Y$ is the unique solution in $W^{1,2}([0,T]; H(\Omega))$ with $Y_i \in \mathcal{L}(T,\Omega)$ of the following equation

(5.1)
$$\begin{cases} \frac{\partial Y}{\partial t} = AY + HY + G\zeta \quad t \in [0,T] \\ Y(0,x) = 0 \end{cases}$$

Proof. We put $Y_i^{\varepsilon} = \frac{y_i^{\varepsilon} - y_i^*}{\varepsilon}$ for i = 1, 2, 3, 4 and we denote S^{ε} the system (2.5-2.7) corresponding to ζ^{ε} and S^* the system (2.5-2.7) corresponding to ζ^* , subtracting system S^{ε} from S^* . As in ([3]), authors supposed in their stability study of this model that the total population *N* does not vary in terms of S_T , E_T , I_T , and R_T . Thus, we take into account the same condition to obtain:

$$(5.2) \begin{cases} \frac{\partial Y_{1}^{\varepsilon}}{\partial t} = \alpha_{1} \Delta Y_{1}^{\varepsilon} - \left(\mu + \theta y_{3}^{\varepsilon}\right) Y_{1}^{\varepsilon} - \theta y_{1}^{*} Y_{3}^{\varepsilon} \\\\ \frac{\partial Y_{2}^{\varepsilon}}{\partial t} = \alpha_{2} \Delta Y_{2}^{\varepsilon} + f \theta y_{3}^{\varepsilon} Y_{1}^{\varepsilon} - \left(\delta_{1} \theta y_{3}^{\varepsilon} + r_{1} \zeta_{1}^{\varepsilon} + k + \mu\right) Y_{2}^{\varepsilon} \\\\ + \theta \left(\delta_{2} y_{4}^{*} - \delta_{1} y_{2}^{*} + f y_{1}^{*}\right) Y_{3}^{\varepsilon} + \delta_{2} \theta y_{3}^{\varepsilon} Y_{4}^{\varepsilon} - r_{1} \zeta_{1} y_{2}^{*} \\ \end{cases} \\ (5.2) \begin{cases} \frac{\partial Y_{3}^{\varepsilon}}{\partial t} = \alpha_{3} \Delta Y_{2}^{\varepsilon} + (1 - f) \theta y_{3}^{\varepsilon} Y_{1}^{\varepsilon} + \left(\delta_{1} \theta y_{3}^{\varepsilon} + k\right) Y_{2}^{\varepsilon} + q Y_{4}^{\varepsilon} - r_{2} \zeta_{2} y_{3}^{*}, \\\\ + \left((1 - f) \theta y_{1}^{*} + \delta_{1} \theta y_{2}^{*} - (\mu + d + p + r_{2} \zeta_{2}^{\varepsilon})\right) Y_{3}^{\varepsilon} \\ \frac{\partial Y_{4}^{\varepsilon}}{\partial t} = \alpha_{4} \Delta Y_{3}^{\varepsilon} + r_{1} \zeta_{1}^{\varepsilon} Y_{2}^{\varepsilon} + \left(p + r_{2} \zeta_{2}^{\varepsilon} - \delta_{2} \theta y_{4}^{*}\right) Y_{3}^{\varepsilon} - \left(\mu + q - \delta_{2} \theta y_{3}^{\varepsilon}\right) Y_{4}^{\varepsilon} \\\\ + r_{1} \zeta_{1} y_{2}^{*} + r_{2} \zeta_{2} y_{3}^{*} \end{cases}$$

18

with the homogeneous Neumann boundary conditions

(5.3)
$$\frac{\partial Y_1^{\varepsilon}}{\partial \eta} = \frac{\partial Y_2^{\varepsilon}}{\partial \eta} = \frac{\partial Y_3^{\varepsilon}}{\partial \eta} = \frac{\partial Y_4^{\varepsilon}}{\partial \eta} = 0 \qquad (x,t) \in \Sigma$$

(5.4)
$$Y_i^{\varepsilon}(0,x) = 0 \quad x \in \Omega, \ for \ i = 1,2,3,4$$

We prove that Y_i^{ε} are bounded in $L^2(Q)$ uniformly with respect to ε . For this, we put

$$H^{\varepsilon} = \begin{pmatrix} -\mu - \theta y_{3}^{\varepsilon} & 0 & -\theta y_{1}^{*} & 0 \\ f \theta y_{3}^{\varepsilon} & -\delta_{1} \theta y_{3}^{\varepsilon} - r_{1} \zeta_{1}^{\varepsilon} - k - \mu & \theta (\delta_{2} y_{4}^{*} - \delta_{1} y_{2}^{*} + f y_{1}^{*}) & \delta_{2} \theta y_{3}^{\varepsilon} \\ (1 - f) \theta y_{3}^{\varepsilon} & \delta_{1} \theta y_{3}^{\varepsilon} + k & (1 - f) \theta y_{1}^{*} + \delta_{1} \theta y_{2}^{*} - (\mu + d + p + r_{2} \zeta_{2}^{\varepsilon}) & q \\ 0 & r_{1} \zeta_{1}^{\varepsilon} & p + r_{2} \zeta_{2}^{\varepsilon} - \delta_{2} \theta y_{4}^{*} & -\mu - q - \delta_{2} \theta y_{3}^{\varepsilon} \end{pmatrix},$$

$$Y^{\varepsilon} = \left(Y_{1}^{\varepsilon}, Y_{2}^{\varepsilon}, Y_{3}^{\varepsilon}, Y_{4}^{\varepsilon}\right), \text{ and } G = \begin{pmatrix} 0 & 0 \\ -r_{1} y_{2}^{*} & 0 \\ 0 & -r_{2} y_{3}^{*} \\ r_{1} y_{2}^{*} & r_{2} y_{3}^{*} \end{pmatrix}.$$
then, we can rewrite system (5.2) as

then, we can rewrite system (5.2) as

(5.5)
$$\begin{cases} \frac{\partial Y^{\varepsilon}}{\partial t} = AY^{\varepsilon} + H^{\varepsilon}Y^{\varepsilon} + G\zeta \quad t \in [0,T] \\ Y^{\varepsilon}(0,x) = 0 \end{cases}$$

 $(S(t), t \ge 0)$ is the semi-group generated by *A*, then the solution of (5.5) can be expressed as

(5.6)
$$Y^{\varepsilon}(t) = \int_0^t S(t-s) H^{\varepsilon}(s) Y^{\varepsilon}(s) ds + \int_0^t S(t-s) G\zeta(s) ds,$$

On the other hand the coefficients of the matrix H^{ε} are bounded uniformly with respect to ε , using Gronwall's inequality, we have

$$(5.7) ||Y_i^{\varepsilon}||_{L^2(Q)} \le \beta$$

where $\beta > 0$ (*i* = 1, 2, 3, 4). Then

(5.8)
$$\|y_i^{\varepsilon} - y_i^*\|_{L^2(Q)} = \varepsilon \,\|Y_i^{\varepsilon}\|_{L^2(Q)} \,(4.7)$$

Hence $y_i^{\varepsilon} \to y_i^*$ in $L^2(Q)$, i = 1, 2, 3, 4. We put

$$H = \begin{pmatrix} -\theta y_3^* - \mu & 0 & -\theta y_1^* & 0 \\ f \theta y_3^* & -\delta_1 \theta y_3^* - r_1 \zeta_1^\varepsilon - k - \mu & \theta \left(\delta_2 y_4^* - \delta_1 y_2^* + f y_1^* \right) & \delta_2 \theta y_3^* \\ (1 - f) \theta y_3^* & \delta_1 \theta y_3^* + k & (1 - f) \theta y_1^* + \delta_1 \theta y_2^* - (\mu + d + p + r_2 \zeta_2^*) & q \\ 0 & r_1 \zeta_1^* & p + r_2 \zeta_2^* - \delta_2 \theta y_4^* & -\mu - q - \delta_2 \theta y_3^* \end{pmatrix},$$

and $Y = (Y_1, Y_2, Y_3, Y_4)$. Hence, then system (5.2-5.4) can be written in the form

(5.9)
$$\begin{cases} \frac{\partial Y}{\partial t} = AY + HY + G\zeta & t \in [0,T] \\ Y(0) = 0 \end{cases}$$

and its solution can be expressed as

(5.10)
$$Y(t) = \int_0^t S(t-s)H(s)Y(s)\,ds + \int_0^t S(t-s)\,G\zeta(s)\,ds,$$

By (5.6) and (5.10) one deduces that

(5.11)
$$Y^{\varepsilon}(t) - Y(t) = \int_0^t S(t-s) H^{\varepsilon}(s) \left(Y^{\varepsilon} - Y\right)(s) + Y(s) \left(H^{\varepsilon}(s) - H(s)\right) ds$$

Thus all the coefficients of the matrix H^{ε} tend to the corresponding coefficients of the matrix H in $L^2(Q)$. An application of Gronwall's inequality yields to $Y_i^{\varepsilon} \to Y_i$ in $L^2(Q)$ as $\varepsilon \to 0$, for i = 1, 2, 3, 4. The proof is complete.

Let ζ^* be an optimal control of (2.5-2.7), $y^* = (y_1^*, y_2^*, y_3^*, y_4^*)$ be the optimal state, *D* is the matrix defined by

$$D = \begin{pmatrix} 0 & 0 & 0 & 0 \\ 0 & 1 & 0 & 0 \\ 0 & 0 & 1 & 0 \\ 0 & 0 & 0 & 0 \end{pmatrix}, D^*$$
be the adjoint matrix associated to D, H^* be the adjoint matrix

associated to H, $\rho = (0, \rho_1, \rho_2, 0)$ and $p = (p_1, p_2, p_3, p_4)$ the adjoint variable, the dual system associated to the system (2.5-2.7) given by

(5.12)
$$\begin{cases} -\frac{\partial p}{\partial t} - Ap - H^*p = D^*D\rho \quad t \in [0,T] \\ p(T,x) = 0 \end{cases}$$

Lemma 5.1. Under hypotheses of theorem (3.1), if $(y^*, (\zeta_1^*, \zeta_2^*))$ is an optimal pair, then there exists a unique strong solution $p \in W^{1,2}([0,T]; H(\Omega))$ to the system (5.12) with $p_i \in G(T, \Omega)$ for i = 1, 2, 3, 4.

Proof. Like in theorem (3.1), by making the change of variable s = T - t and the change of functions $q_i(s,x) = p_i(T-s,x) = p_i(t,x), (t,x) \in Q$, i = 1,2,3,4. We can easily prove the existence of the solution to this lemma .

To obtain the necessary conditions for the optimal control problem, applying standard optimality techniques, analyzing the objective functional and using relationships between the state and adjoint equations, we obtain a characterization of the optimal control.

Theorem 5.2. Let ζ^* be an optimal control of (2.5-2.7) and let $y^* \in W^{1,2}([0,T]; H(\Omega))$ with $y_i^* \in G(T,\Omega)$ for i = 1,2,3,4 be the optimal state, that is y^* is the solution to (2.5-2.7) with the control ζ^* . Then,

$$\zeta_{1}^{*} = \min\left(\zeta_{1}^{max}, max\left(0, \frac{r_{1}y_{2}^{*}}{\eta_{1}}(p_{2} - p_{4})\right)\right) \text{ and } \zeta_{2}^{*} = \min\left(\zeta_{2}^{max}, max\left(0, \frac{r_{2}y_{3}^{*}}{\eta_{2}}(p_{3} - p_{4})\right)\right)$$

Proof. We suppose ζ^* is an optimal control and $y^* = (y_1^*, y_2^*, y_3^*, y_4^*) = (y_1, y_2, y_3, y_4)(\zeta^*)$ are the corresponding state variables. Consider $\zeta^{\varepsilon} = \zeta^* + \varepsilon h \in U_{ad}$ and corresponding state solution $y^{\varepsilon} = (y_1^{\varepsilon}, y_2^{\varepsilon}, y_3^{\varepsilon}, y_4^{\varepsilon}) = (y_1, y_2, y_3, y_4)(\zeta^{\varepsilon})$, we have

$$J'(\zeta^*)(h) = \lim_{\varepsilon \to 0} \frac{1}{\varepsilon} \left(J(\zeta^{\varepsilon}) - J(\zeta^*) \right)$$

$$= \lim_{\varepsilon \to 0} \frac{1}{\varepsilon} \left(\rho_1 \int_0^T \int_\Omega \left(y_2^{\varepsilon} - y_2^{\varepsilon} \right)(t, x) \, dx \, dt + \rho_2 \int_0^T \int_\Omega \left(y_3^{\varepsilon} - y_3^{\ast} \right)(t, x) \, dx \, dt + \frac{\eta_1}{2} \int_0^T \int_\Omega \left(\left(\zeta_1^{\varepsilon} \right)^2 - \left(\zeta_1^{\ast} \right)^2 \right)(t, x) \, dx \, dt + \frac{\eta_2}{2} \int_0^T \int_\Omega \left(\left(\zeta_2^{\varepsilon} \right)^2 - \left(\zeta_2^{\ast} \right)^2 \right)(t, x) \, dx \, dt + \frac{\eta_2}{2} \int_0^T \int_\Omega \left(\left(\zeta_2^{\varepsilon} \right)^2 - \left(\zeta_2^{\ast} \right)^2 \right)(t, x) \, dx \, dt + \frac{\eta_2}{2} \int_0^T \int_\Omega \left(\left(\zeta_2^{\varepsilon} \right)^2 - \left(\zeta_2^{\ast} \right)^2 \right)(t, x) \, dx \, dt + \frac{\eta_2}{2} \int_0^T \int_\Omega \left(\left(\zeta_2^{\varepsilon} \right)^2 - \left(\zeta_2^{\ast} \right)^2 \right)(t, x) \, dx \, dt + \frac{\eta_2}{2} \int_0^T \int_\Omega \left(\left(\zeta_2^{\varepsilon} \right)^2 - \left(\zeta_2^{\ast} \right)^2 \right)(t, x) \, dx \, dt + \frac{\eta_2}{2} \int_0^T \int_\Omega \left(\left(\zeta_2^{\varepsilon} \right)^2 - \left(\zeta_2^{\ast} \right)^2 \right)(t, x) \, dx \, dt + \frac{\eta_2}{2} \int_0^T \int_\Omega \left(\left(\zeta_2^{\varepsilon} \right)^2 - \left(\zeta_2^{\ast} \right)^2 \right)(t, x) \, dx \, dt + \frac{\eta_2}{2} \int_0^T \int_\Omega \left(\left(\zeta_2^{\varepsilon} \right)^2 - \left(\zeta_2^{\ast} \right)^2 \right)(t, x) \, dx \, dt + \frac{\eta_2}{2} \int_0^T \int_\Omega \left(\left(\zeta_2^{\varepsilon} \right)^2 - \left(\zeta_2^{\ast} \right)^2 \right)(t, x) \, dx \, dt + \frac{\eta_2}{2} \int_0^T \int_\Omega \left(\left(\zeta_2^{\varepsilon} \right)^2 - \left(\zeta_2^{\ast} \right)^2 \right)(t, x) \, dx \, dt + \frac{\eta_2}{2} \int_0^T \int_\Omega \left(\left(\zeta_2^{\varepsilon} \right)^2 - \left(\zeta_2^{\ast} \right)^2 \right)(t, x) \, dx \, dt + \frac{\eta_2}{2} \int_0^T \int_\Omega \left(\left(\zeta_2^{\varepsilon} \right)^2 - \left(\zeta_2^{\ast} \right)^2 \right)(t, x) \, dx \, dt + \frac{\eta_2}{2} \int_0^T \int_\Omega \left(\left(\zeta_2^{\varepsilon} \right)^2 - \left(\zeta_2^{\ast} \right)^2 \right)(t, x) \, dx \, dt + \frac{\eta_2}{2} \int_0^T \int_\Omega \left(\left(\zeta_2^{\varepsilon} \right)^2 \right)(t, x) \, dx \, dt + \frac{\eta_2}{2} \int_0^T \int_\Omega \left(\left(\zeta_2^{\varepsilon} \right)^2 \right)(t, x) \, dx \, dt + \frac{\eta_2}{2} \int_\Omega \left(\left(\zeta_2^{\varepsilon} \right)^2 \right)(t, x) \, dx \, dt + \frac{\eta_2}{2} \int_\Omega \left(\left(\zeta_2^{\varepsilon} \right)^2 \right)(t, x) \, dx \, dt + \frac{\eta_2}{2} \int_\Omega \left(\left(\zeta_2^{\varepsilon} \right)^2 \right)(t, x) \, dx \, dt + \frac{\eta_2}{2} \int_\Omega \left(\left(\zeta_2^{\varepsilon} \right)^2 \right)(t, x) \, dx \, dt + \frac{\eta_2}{2} \int_\Omega \left(\left(\zeta_2^{\varepsilon} \right)^2 \right)(t, x) \, dx \, dt + \frac{\eta_2}{2} \int_\Omega \left(\left(\zeta_2^{\varepsilon} \right)^2 \right)(t, x) \, dx \, dt + \frac{\eta_2}{2} \int_\Omega \left(\left(\zeta_2^{\varepsilon} \right)^2 \right)(t, x) \, dx \, dt + \frac{\eta_2}{2} \int_\Omega \left(\left(\zeta_2^{\varepsilon} \right)^2 \right)(t, x) \, dx \, dt + \frac{\eta_2}{2} \int_\Omega \left(\left(\zeta_2^{\varepsilon} \right)^2 \right)(t, x) \, dx \, dt + \frac{\eta_2}{2} \int_\Omega \left(\left(\zeta_2^{\varepsilon} \right)^2 \right)(t, x) \, dx \, dt + \frac{\eta_2}{2} \int_\Omega \left(\left(\zeta_2^{\varepsilon} \right)^2 \right)(t, x) \, dx \, dt + \frac{\eta_2}{2} \int_\Omega \left(\left(\zeta_2^{\varepsilon} \right)^2 \right)(t, x) \, dx$$

(5.14)
$$= \lim_{\varepsilon \to 0} \left(\rho_1 \int_0^T \int_\Omega \left(\frac{y_2^\varepsilon - y_2^*}{\varepsilon} \right) (t, x) \, dx \, dt + \rho_2 \int_0^T \int_\Omega \left(\frac{y_3^\varepsilon - y_3^*}{\varepsilon} \right) (t, x) \, dx \, dt + \frac{\eta_1}{2} \int_0^T \int_\Omega \left(\varepsilon (h_1)^2 + 2h_1 \zeta_1^* \right) (t, x) \, dx \, dt + \frac{\eta_2}{2} \int_0^T \int_\Omega \left(\varepsilon (h_2)^2 + 2h_2 \zeta_2^* \right) (t, x) \, dx \, dt \right) \\ = \rho_1 \int_0^T \int_\Omega Y_2 (t, x) \, dx \, dt + \rho_2 \int_0^T \int_\Omega Y_3 (t, x) \, dx \, dt + \eta_1 \int_0^T \int_\Omega (h_1 \zeta_1^*) (t, x) \, dx \, dt + \eta_2 \int_0^T \int_\Omega (h_2 \zeta_2^*) (t, x) \, dx \, dt$$

$$= \int_0^T \langle D\rho, DY \rangle_{H(\Omega)} dt + \int_0^T \langle \eta \zeta^*, h \rangle_{\left(L^2(\Omega)\right)^2} dt$$

with
$$\eta \zeta^* = \begin{pmatrix} \eta_1 \zeta_1^* \\ \eta_2 \zeta_2^* \end{pmatrix}$$
. We use (5.1) and (5.13), we have

$$\int_0^T \langle D\rho, DY \rangle_{H(\Omega)} dt = \int_0^T \langle D^* D\rho, Y \rangle_{H(\Omega)} dt$$
(5.15)
$$= \int_0^T \left\langle -\frac{\partial p}{\partial t} - Ap - H^* p, Y \right\rangle_{H(\Omega)} dt$$

$$= \int_0^T \left\langle p, \frac{\partial Y}{\partial t} - AY - HY \right\rangle_{H(\Omega)} dt$$

$$= \int_0^T \langle p, Gh \rangle_{H(\Omega)} dt$$

$$= \int_0^T \langle G^* p, h \rangle_{(L^2(\Omega))^2} dt$$

$$\left(\zeta_1^* \right)$$

Since J is Gateaux differentiable at $\zeta^* = \begin{pmatrix} \zeta_1 \\ \zeta_2^* \end{pmatrix}$ and U_{ad} is convex, as the minimum of the

objective functional is attained at ζ^* it is seen that $J'(\zeta^*)(v - \zeta^*) \ge 0$ for all $v \in U_{ad}$

We take $h = v - \zeta^*$ and we use (5.14-5.15) then $J'(\zeta^*)(v - \zeta^*) = \int_0^T \langle G^* p + \eta \zeta^*, (v - \zeta^*) \rangle_{(L^2(\Omega))^2} dt$. We conclude that $J'(\zeta^*)(v - \zeta^*) \ge 0$ equivalent to $\int_0^T \langle G^* p + \eta \zeta^*, (v - \zeta^*) \rangle_{(L^2(\Omega))^2} dt \ge 0$ for all $v \in U_{ad}$ By standard arguments varying v, we obtain

$$\eta \zeta^* = -G^* p$$

Then

$$\zeta_1^* = \frac{r_1 y_2^*}{\eta_1} (p_2 - p_4) \text{ and } \zeta_2^* = \frac{r_2 y_3^*}{\eta_2} (p_3 - p_4)$$

As $(\zeta_1^*, \zeta_2^*) \in U_{ad}$, we have

$$\zeta_{1}^{*} = \min\left(\zeta_{1}^{max}, max\left(0, \frac{r_{1}y_{2}^{*}}{\eta_{1}}(p_{2} - p_{4})\right)\right) \text{ and } \zeta_{2}^{*} = \min\left(\zeta_{2}^{max}, max\left(0, \frac{r_{2}y_{3}^{*}}{\eta_{2}}(p_{3} - p_{4})\right)\right)$$

6. NUMERICAL RESULTS

6.1. Numerical method. In this section, the numerical results that reinforce and demonstrate the effectiveness of our strategy of control are provided. This strategy involves applying two

22

types of treatment to exposed and to infected individuals respectively, to control the spread of the disease of tuberculosis. Concerning the numerical method, we give numerical simulations to our optimality system which is formulated by state equations with initial and boundary conditions (2.5-2.7), adjoint equations with transversality conditions (5.12), and optimal control characterization (5.13). We apply the forward-backward sweep method (FBSM) ([21]) to solve our optimality system in an iterative process. The state equations are solved using a forward method in time by employing Euler explicit method, in order to discretize the second order derivatives $\triangle S_T$, $\triangle E_T$, $\triangle I_T$, and $\triangle R_T$ we use the second order Euler explicit method, initial control variables are guessed in the beginning of the iterative method, next, the adjoint equations are solved backward in time. Finally, the control variables are updated with the current state and adjoint solutions. The iterative process is repeated until reaching a tolerance criterion the algorithm is as follows Algorithm :

- Step1: choose the values of terminal times T, and the initial values for the controls $\zeta = \begin{pmatrix} \zeta_1 \\ \zeta_2 \end{pmatrix}$;
- Step 2: Solve the state system (2.5-2.7) forward in time with the initial values of the states and controls;
- Step 3: Solve the adjoint system (5.12) in time, with the conditions of the terminal time;
- Step 4: Update the control using the characterization (5.13) and the Forward-Backward Sweep Method (FBSM) $\zeta = \begin{pmatrix} \zeta_1 \\ \zeta_2 \end{pmatrix}$;
- Test the convergence: If the difference of values of these variables in this iteration and the last iteration is sufficiently small, output the obtained current values as solutions;
- If the difference is not considerably small, go to Step 1.

6.2. Numerical results. The authors in ([1]) estimated that the initial susceptible, exposed, infected, and recovered populations, are given by $S_0 = 95703$, $E_0 = 13670$, $I_0 = 1950$ and $R_0 = 0$, so $N_0 = 111323$. As an example, we consider a population total $N_0 = 111323$ in a $50km \times 50km$ rectangular grid, so we assume that the distribution of susceptibles is homogeneous with 45 in each cell of $1km \times 1km$, except in the case of the subdomain Ω_i , i = 1, 2 (Source of propagation of disease : Ω_1 where the disease begins with the lower left corner of Ω and Ω_2

where the disease begins from the middle of Ω) where we put 5 exposed to (TB) people infected people, 2 infected people, 0 removed people and 38 susceptibles for our numerical simulation. All simulations are performed using the parameter values in Table (1) taken from [1]. Also, the upper limits of the optimality condition are considered to be $\zeta_1^{max} = 0.6$ and $\zeta_2^{max} = 0.9$, and the constant weight values in the objective function are $\rho_1 = 10$, $\rho_2 = 10$, $\eta_1 = 20$, and $\eta_2 = 45$ taken from [1].

To explain and demonstrate the influence of every control and its effect on spreading the disease, we have chosen to follow three different scenarios. We have simultaneously optimized the chemoprophylaxis (ζ_1) and treatment (ζ_2) controls in the first scenario. But in the second scenario, the treatment control (ζ_2) is maintained constant rather than optimized, whereas the chemoprophylaxis control (ζ_1) is optimized, and then in the third scenario, optimal treatment and constant chemoprophylaxis given to the infected persons are used.

6.2.1. Optimal chemoprophylaxis and treatment. In figures 5, 6, 7, and 8, when we apply our strategy of spatiotemporal control with two treatments. We assume that optimal treatments start on day t = 1 being the same day when the infection is identified in Ω . The effect of spatiotemporal controls treatment is very significant in reducing the propagation of infection. Indeed, in figure 6, the infected population density after 4 years decreases from 35 infected in cases where there is no control, to 2 infected in cases where there is optimal control. In figure 6, we can see that there is a maximum number of individuals who are eliminated at about 43 people against less than 4 in case of no control, which is extremely beneficial and indicates the value of our strategy of control.

From figures 4 and 8 we can notice that the recovered population disappears in the case of absence of the control, the individuals recovered are moved to the infected class (see figures 2 and 3), but when the control is present, the infected individuals are moved to the recovered class (see figure 8) by the treatment mechanisms that are applied in this case.

6.2.2. Constant treatment. In figures 5 - 11, the numerical results are studied with a single chemoprophylaxis of the population exposed and a constant treatment from the population infected. We find that in this scenario, the number of exposed persons decreases but less significantly than the first scenario, although the number of infected persons stays high and the

AN OPTIMAL CHEMOPROPHYLAXIS AND TREATMENT CONTROL

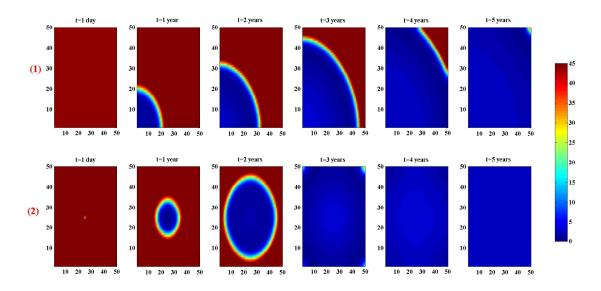


FIGURE 5. Susceptible behavior within Ω with control (Optimal chemoprophylaxis and treatment). (1) Disease starts from the corner, (2) Disease starts from the middle.

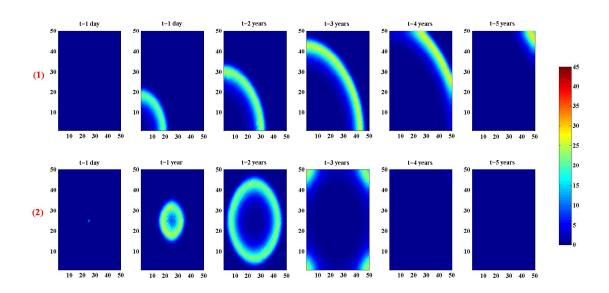


FIGURE 6. Exposed behavior within Ω with control (Optimal chemoprophylaxis and treatment). (1) Disease starts from the corner, (2) Disease starts from the middle.

number of recovered is relatively increasing without achieving the same number as when using both treatments.

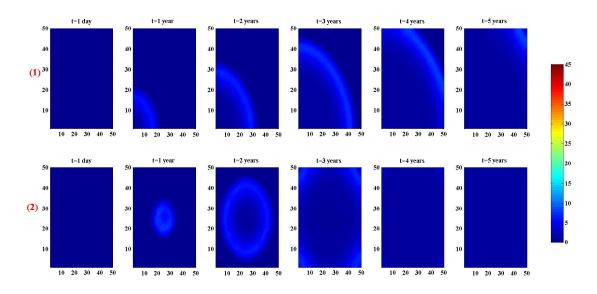


FIGURE 7. Infectied behavior within Ω with control (Optimal chemoprophylaxis and treatment). (1) Disease starts from the corner, (2) Disease starts from the middle.

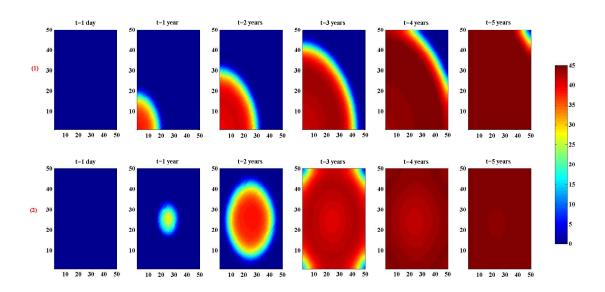


FIGURE 8. Recovered behavior within Ω with control (Optimal chemoprophylaxis and treatment). (1) Disease starts from the corner, (2) Disease starts from the middle.

6.2.3. Constant chemoprophylaxis. In this last simulation, Here the control ζ_1 on chemoprophylaxis on treatment is not optimized but held constant, while the treatment control ζ_2 is

AN OPTIMAL CHEMOPROPHYLAXIS AND TREATMENT CONTROL

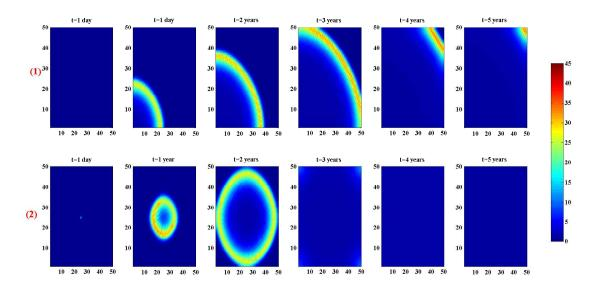


FIGURE 9. Exposed behavior within Ω with control (Optimal chemoprophylaxis and Constant treatment). (1) Disease starts from the corner, (2) Disease starts from the middle.

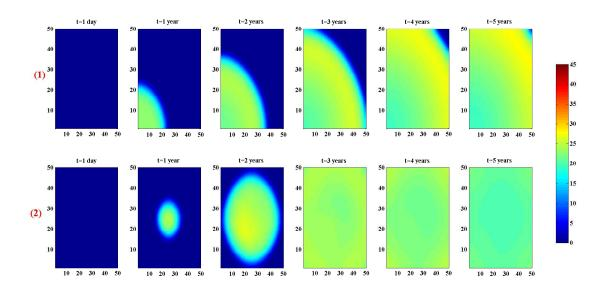


FIGURE 10. Infected behavior within Ω with control (Optimal chemoprophylaxis and Constant treatment). (1) Disease starts from the corner, (2) Disease starts from the middle.

optimized in order to see its impact on the evolution of the system. According to the figures 12, 13 and 14, we notice that the number of exposed individuals remains high and they spend a

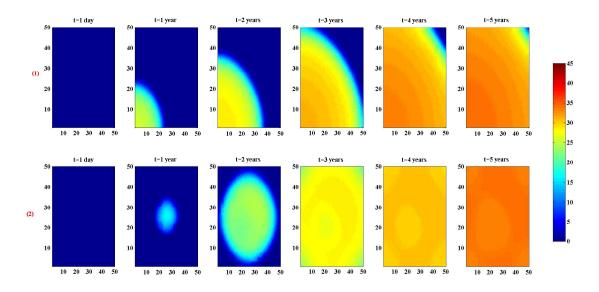


FIGURE 11. Removed behavior within Ω with control (Optimal chemoprophylaxis and Constant treatment). (1) Disease starts from the corner, (2) Disease starts from the middle.

long time in the class E before healing and joining the class R due to the treatment given to the infected individuals. However, the number of recovered people does not reach the same number as in the first scenario (using both treatments simultaneously).

To wrap this up, if the mechanisms on chemoprophylaxis and treatment are both are optimized, this will allow us to cure the infected population and at the same time to block the new infected cases within the exposed population. If we optimize only the treatment, we are going to cure the infected population at the present time, but the sickness won't be cured. Unlike the treatment, the mechanisms of chemoprophylaxis allows us to stop and block the infection in the future, but doesn't help in to cure infected population in the present.

6.2.4. *Chemoprophylaxis and treatment.* In order to shed light on the optimal drug dosages, cost of treatment and chemotherapy, used to eradicate the transmission of tuberculosis in the population, we numerically present the optimal controls in figures (15-16). This indicates that in the objective functional, the goal is not only to minimize the number of infected and exposed but also to reduce the costs of drugs, We can clearly see from figures (15-16) that the distribution

AN OPTIMAL CHEMOPROPHYLAXIS AND TREATMENT CONTROL

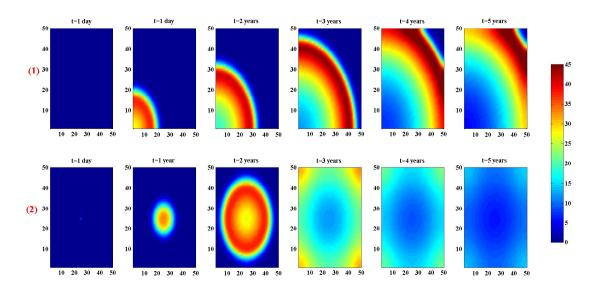


FIGURE 12. Exposed behavior within Ω with control (Constant chemoprophylaxis and Optimal treatment). (1) Disease starts from the corner, (2) Disease starts from the middle.

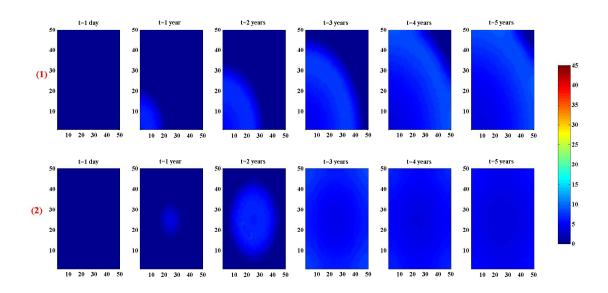


FIGURE 13. Infected behavior within Ω with control (Constant chemoprophylaxis and Optimal treatment). (1) Disease starts from the corner, (2) Disease starts from the middle.

of drugs, treatment and chemotherapy, increases until reaching 1 after 3 years then it will cancel itself after 5 years Which gives a precise and optimal medication regimen

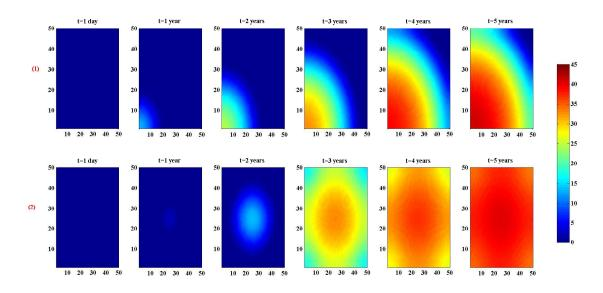


FIGURE 14. Removed behavior within Ω with control (Contant chemoprophylaxis and Optimal treatment). (1) Disease starts from the corner, (2) Disease starts from the middle.

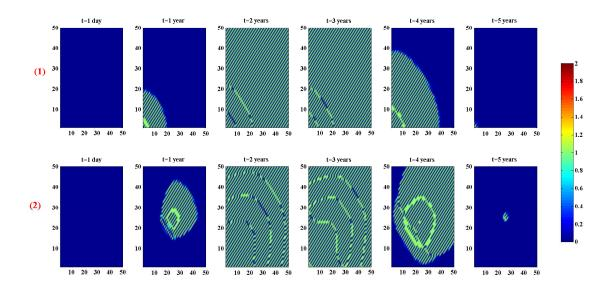


FIGURE 15. Chemoprophylaxis . (1) Disease starts from the corner, (2) Disease starts from the middle.

7. CONCLUSION

In this paper, we considered an existing model of tuberculosis that describes the dynamics of this disease with ODE's. Our approach is to extend this model using PDE's in order to give

AN OPTIMAL CHEMOPROPHYLAXIS AND TREATMENT CONTROL

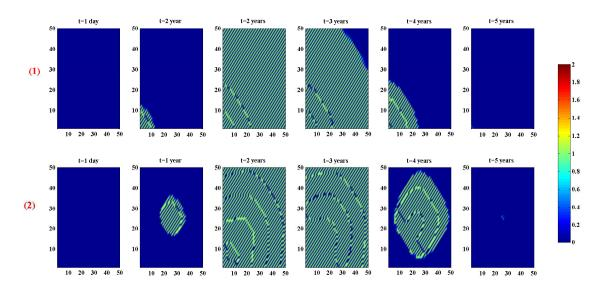


FIGURE 16. Treatment. (1) Disease starts from the corner, (2) Disease starts from the middle.

a more realistic description of the tuberculosis (TB). The application of a distributed optimal control pair for a spatiotemporal tuberculosis model with chemoprophylaxis and treatment are incorporated to reduce the actively infected individuals. We showed the existence of an optimal control pair and existence of solutions to the state. We used techniques of optimal control theory to characterize the controls, and derived the optimality system. The optimality system, which is composed by the system state, the dual system and the characteristic of the control, is solved numerically based on the forward-backward sweep method (FBSM). Numerical simulations of the resulting optimality system showed that the optimal strategy is more effective if we apply the combination of chemoprophylaxis and treatment together, so we can, very effectively, reduce the spread of infection as well as to block the new infected cases within the exposed individuals.

AMINE EL BHIH, ADIL EL ALAMI LAAROUSSI, RACHID GHAZZALI, MOSTAFA RACHIK

Description(Units)	Value	Notations	
itial susceptible population	$45 for (x, y) \in \Omega_i i = 1, 2$	C ()	
$(people/km^2)$	50 for $(x, y) \notin \Omega_i$	$S_0(x,y)$	
nitial infected population	$5 for(x,y) \in \Omega_i$ $i = 1,2$	$I_0(x,y)$	
$(people/km^2)$	$0 for(x,y) \notin \Omega_i$		
nitial recovered population	0 for $(x, y) \in \Omega$	$R_0(x,y)$	
$(people/km^2)$	$0 \int \partial f(x,y) \in \Sigma$		
Recruitment rate	3000	Λ	
$(year^{-1})$	5000		
Birthrate	0.01	μ	
$(year^{-1})$	0.01	μ	
Contact rate	21	с	
(day^{-1})	21		
TB induced mortality rate	0.3	d	
$(year^{-1})$	0.5		
Transmission probabilities	0.35	ß	
$(year^{-1})$	0.55	β	
l rate of progression to active TB	0.00012	1	
$(year^{-1})$	0.00013	k	
Natural recovery rate	0.0		
$(year^{-1})$	0.2	р	
Relapsing rate	0.005		
$(year^{-1})$	0.005	q	
nent rate for the latently infected	0.7	P .	
$(year^{-1})$	0.7	r_1	
atment rate for the infectives	0.55	<i>r</i> ₂	
$(year^{-1})$	0.55		
Modification parameters	0.7		
$(year^{-1})$	0.7	δ_1	
Modification parameters	0.0	s	
$(year^{-1})$	0.9	δ_2	
bility that the infected will enter		f	
e latent stage of the disease	0.99		
$(year^{-1})$			
time period	[1 6]		
(year)	[1,5]	t	
r	[1,5] BLE 1. Initial condition		

TABLE 1. Ir	nitial conditions	and parameters v	values
-------------	-------------------	------------------	--------

32

APPENDIX

Consider the initial value problem

(7.1)
$$\begin{cases} \frac{\partial z}{\partial t} = Az(t) + g(t, z(t)), \quad t \in [0, T] \\ z(0) = z_0 \end{cases}$$

where *A* is a linear operator defined on a Banach space *X*, with the domain D(A) and *g* : $[0,T] \times X \to X$ is a given function. If *X* is a Hilbert space endowed with the scalar product (\cdot, \cdot) , then the linear operator *A* is called dissipative if $(Az, z) \leq 0$, $(\forall z \in D(A))$.

Theorem 7.1. *X* be a real Banach space, $A : D(A) \subseteq X \to X$ be the infinitesimal generator of a C₀-semi-group of linear contractions S(t), $t \ge 0$ on X, and $g : [0,T] \times X \to X$ be a function measurable in t and Lipschitz continuous in $x \in X$, uniformly with respect to $t \in [0,T]$.

(i) If $z_0 \in X$, then problem (7.1) admits a unique mild solution, i.e. a function $z \in C([0,T];X)$ which verifies the equality $z(t) = S(t)z_0 + \int_0^t S(t-s)g(s,z(s))ds$, $(\forall t \in [0,T]]$.

(ii) If X is a Hilbert space, A is self-adjoint and dissipative on X and $z_0 \in D(A)$, then the mild solution is in fact a strong solution and $z \in W^{1,2}([0,T];X) \cap L^2(0,T;D(A))$

Proof. or the proof of the theorem, we shall recall the following well-known results [33, Proposition 1.2 of chapter IV] (see also [34,35]). First recall a general existence result which we use in the sequel (Proposition 1.2, p. 175, [2]; see also [23, 31]).

ACKNOWLEDGMENTS

Research reported in this paper was supported by the Moroccan Systems Theory Network.

CONFLICT OF INTERESTS

The author(s) declare that there is no conflict of interests.

REFERENCES

 F.B. Agusto, Optimal chemoprophylaxis and treatment control strategies of a tuberculosis transmission model, World J. Model. Simul. 5(2009), 163–173.

34 AMINE EL BHIH, ADIL EL ALAMI LAAROUSSI, RACHID GHAZZALI, MOSTAFA RACHIK

- [2] V. Barbu, Mathematical methods in optimization of differential systems, volume 310, Springer Science & Business Media, New York, 2012.
- [3] C.P. Bhunu, W. Garira, Z. Mukandavire, M. Zimba, Tuberculosis transmission model with chemoprophylaxis and treatment, Bull. Math. Biol. 70 (2008), 1163–1191.
- [4] B.R. Bloom, ed., Tuberculosis: pathogenesis, protection, and control, ASM Press, Washington, D.C, 1994.
- [5] S. Bowong, Optimal control of the transmission dynamics of tuberculosis, Nonlinear Dyn. 61 (2010), 729–748.
- [6] S. Bowong, J.J. Tewa, Mathematical analysis of a tuberculosis model with differential infectivity, Commun. Nonlinear Sci. Numer. Simul. 14 (2009), 4010–4021.
- [7] Ha. Brezis, P.G. Ciarlet, J.L. Lions, Analyse fonctionnelle: théorie et applications, volume 91, Dunod Paris, 1999.
- [8] C. Castillo-Chavez, Z. Feng, To treat or not to treat: the case of tuberculosis, J. Math. Biol. 35(1997), 629–656.
- [9] S. Chinviriyasit, W. Chinviriyasit, Numerical modelling of an sir epidemic model with diffusion, Appl. Math. Comput. 216 (2010), 395–409.
- [10] R. Denysiuk, C.J. Silva, D.F.M. Torres, Multiobjective approach to optimal control for a tuberculosis model, Optim. Meth. Softw. 30 (2015), 893–910.
- [11] C Dye, Tuberculosis 2000–2010: control, but not elimination [the comstock lecture], Int. J. Tubercul. Lung Dis. 4 (2000), S146–S152.
- [12] Y. Emvudu, R. Demasse, D. Djeudeu, Optimal control of the lost to follow up in a tuberculosis model, Comput. Math. Meth. Med. 2011 (2011), 398476.
- [13] Z. Feng, C. Castillo-Chavez, A.F. Capurro, A model for tuberculosis with exogenous reinfection, Theor. Popul. Biol. 57 (2000), 235–247.
- [14] K. Hattaf, M. Rachik, S. Saadi, Y. Tabit, N. Yousfi, Optimal control of tuberculosis with exogenous reinfection, Appl. Math. Sci. 3 (2009), 231–240.
- [15] E. Jung, S. Lenhart, Z. Feng, Optimal control of treatments in a two-strain tuberculosis model, Discr. Contin. Dyn. Syst. Ser. B. 2 (2002), 473–482.
- [16] G. Kolifarhood, D. Khorasani-Zavareh, S. Salarilak, A. Shoghli, N. Khosravi, Spatial and non-spatial determinants of successful tuberculosis treatment outcomes: An implication of geographical information systems in health policy-making in a developing country, J. Epidemiol. Glob. Health, 5 (2015), 221–230.
- [17] A.E.A. Laaroussi, R. Ghazzali, M. Rachik, S. Benrhila, Modeling the spatiotemporal transmission of Ebola disease and optimal control: a regional approach, Int. J. Dyn. Control. 7 (2019), 1110–1124.
- [18] A. El-Alami Laaroussi, M. Rachik, M. Elhia, An optimal control problem for a spatiotemporal SIR model, Int. J. Dyn. Control. 6 (2018), 384–397.

- [19] A. El Bhih, Y. Benfatah, S. Ben Rhila, M. Rachik, A. El Alami Laaroussi, A Spatiotemporal Prey-Predator Discrete Model and Optimal Controls for Environmental Sustainability in the Multifishing Areas of Morocco, Discr. Dyn. Nat. Soc. 2020 (2020), 2780651.
- [20] A. El Bhih, R. Ghazzali, S. Ben Rhila, M. Rachik, A. El Alami Laaroussi, A Discrete Mathematical Modeling and Optimal Control of the Rumor Propagation in Online Social Network, Discr. Dyn. Nat. Soc. 2020 (2020), 4386476.
- [21] M. McAsey, L. Mou, W. Han, Convergence of the forward-backward sweep method in optimal control, Comput. Optim. Appl. 53 (2012), 207–226.
- [22] World Health Organization, Global tuberculosis control: epidemiology, strategy, financing: WHO report 2009, World Health Organization, 2009.
- [23] A. Pazy, Semigroups of linear operators and applications to partial differential equations, volume 44, Springer Science & Business Media, New York, 2012.
- [24] M. Pierre, Global existence in reaction-diffusion systems with control of mass: a survey, Milan J. Math. 78 (2010), 417–455.
- [25] M. Sadeq, J.E. Bourkadi, Spatiotemporal distribution and predictors of tuberculosis incidence in Morocco, Infect. Dis. Poverty, 7(2018), 43.
- [26] M. Samsuzzoha, M. Singh, D. Lucy, Numerical study of a diffusive epidemic model of influenza with variable transmission coefficient, Appl. Math. Model. 35 (2011), 5507–5523.
- [27] M.N. Séraphin, M. Lauzardo, R.T. Doggett, et al. Spatiotemporal clustering of mycobacterium tuberculosis complex genotypes in florida: genetic diversity segregated by country of birth, PloS one, 11 (2016), e0153575.
- [28] C.J. Silva, D.F.M. Torres, Optimal control for a tuberculosis model with reinfection and post-exposure interventions, Math. Biosci. 244 (2013), 154–164.
- [29] D.E. Snider, M. Raviglione, A. Kochi, Global Burden of Tuberculosis, in: B.R. Bloom (Ed.), Tuberculosis, ASM Press, Washington, DC, USA, 2014: pp. 1–11.
- [30] J.M. Trauer, J.T. Denholm, E.S. McBryde, Construction of a mathematical model for tuberculosis transmission in highly endemic regions of the asia-pacific, J. Theor. Biol. 358 (2014), 74–84.
- [31] I.I. Vrabie, *C*₀-Semigroups and applications. North-Holland, Amsterdam, (2003).
- [32] X. Wang, D. Posny, J. Wang, A reaction-convection-diffusion model for cholera spatial dynamics, Discr. Contin. Dyn. Syst. Ser. B. 21 (2016), 2785–2809.
- [33] A. El Bhih, Y. Benfatah, A. Kouidere, M. Rachik, A discrete mathematical modeling of transmission of COVID-19 pandemic using optimal control, Commun. Math. Biol. Neurosci. 2020 (2020), 75.
- [34] A. El Bhih, Y. Benfatah, M. Rachik, Exact determinantions of maximal output admissible set for a class of semilinear discrete systems, Arch. Control Sci. 30 (2020), 523–552